

# **LGC 1800 GENERAL CANOPY**

**Lift Off Series** 



## **Model Description**

The LGC 1800 General Canopy model is a fully enclosed Canopy style, with one large door on each side and a rear door allowing full accessability to all sections of the Canopy. The internal layout and floor-plan is open as standard allowing for numerous shelving and wall layouts if required. Ladder racks and rear trundle draw are standard fitment

It is a lift off/removable type service body and is clamped to the aluminium or steel tray of the vehicle with the Ridgeback clamping system which is included as standard

### Designed and Australian Made - Quality

- The Body is manufactured from high strength, light weight aluminium
- Chromate dipped and Powdered coated in a wide range of colours
- Ergonomically designed to allow easy access to tools and equipment
- All compartments are water and dust resistant protecting your valuable equipment
- Galvanised base frame

## Lift-off Series - Two vehicles in one

Work horse during the week – Safely securely and efficiently transporting your tools to the work site. Multi-purpose on the weekend. Lift off the service body to carry your surfboards, camping gear, motorbikes or do a trip run with your flat tray.

The service body is easily removed and stored in minutes with four lifting jacks – rated at 1000kg each (Lifting Jacks are an optional extra)

# Ideal for use in the following industries

- All Tradesmen
- Builders
- Carpenters

# Utility Vehicle Type

 All 1-tonne Dual Cab Utilities

# Warranty

• 3 years standard

#### **Key Advantage**

• Flexibility with internal layout





# LGC 1800 GENERAL CANOPY

# Lift Off/Removeable Style

#### STANDARD SPECIFICATION:

Type: Canopy style Lift Off / Removable Service Body

Construction material: Aluminium Body - TIG welded

Length: 1800mm
Width: 1750mm
Height: 1000mm
Weight 250kg

Compartments: One Large open section

Doors: Sides – 1680mm One piece door. Rear – 656mm

One piece door. Gas struts, with full length

weatherproof top hinge

Seals: Rubber seals around door compartments
Ladder Racks: Galvanised steel, full width, 300kg rated

Colour: Dulux Pearl White
Paint finish Powder Coated

Handles/Locks Ergo style – 3 point locking system on side doors

Frame Type Steel Galvanized 100mm base frame

Floor Type: Galvanized metal Hinges Stainless steel

Clamping system: 4 x Slide in clamps with locking system

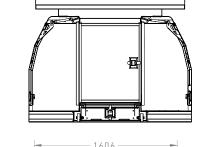
Trundle Draw: Lockable rear storage draw

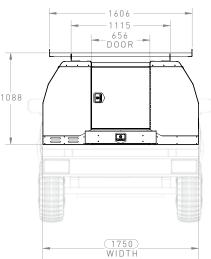
#### OPTIONS:

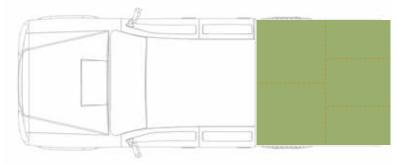
We offer a large range of options including shelving, draws, walls, electrical, central locking, security alarms, underbody storage/toolboxes.

Please refer to our website for full details or discuss with our sales staff

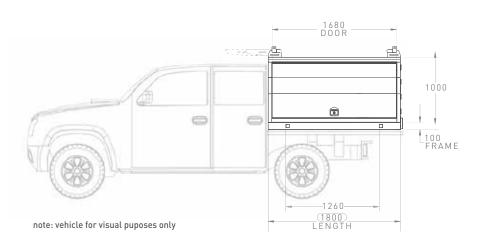








FLOOR PLAN G-G





**Contact Details:** 

**Head Office** 

Victoria 3175

28-30 Quality Drive Dandenong South

**Freecall:** 1300 131 574 **P:** 03 8791 7575 **F:** 03 9794 5681

W: www.ridgebackbodies.com.au E: info@ridgebackbodies.com.au