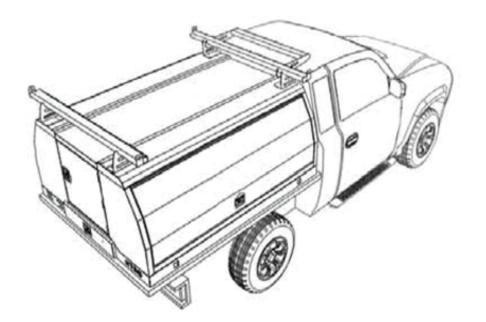


# LTC 2100 TECH CANOPY

# **Lift Off Series**



#### **Model Description**

The LTC 2100 Tech Canopy model is a fully enclosed Canopy style, with one large door on each side and a rear door allowing full accessability to all sections of the Canopy. The internal layout and floor-plan is open as standard allowing for numerous shelving and wall layouts if required. Ladder racks and rear trundle draw are standard fitment

It is a lift off/removable type service body and is clamped to the aluminium or steel tray of the vehicle with the Ridgeback clamping system which is included as standard

#### Designed and Australian Made – Quality

- The Body is manufactured from high strength, light weight aluminium
- Chromate dipped and Powdered coated in a wide range of colours
- Ergonomically designed to allow easy access to tools and equipment
- All compartments are water and dust resistant protecting your valuable equipment
- Galvanised base frame

#### Lift-off Series - Two vehicles in one

Work horse during the week – Safely securely and efficiently transporting your tools to the work site. Multi-purpose on the weekend. Lift off the service body to carry your surfboards, camping gear, motorbikes or do a trip run with your flat tray. The service body is easily removed and stored in minutes with four lifting jacks – rated at 1000kg each (Lifting Jacks are an optional extra)

#### Ideal for use in the following industries

- Telecommunications
- Data Installation
- TV Installation

## Utility Vehicle Type

• All 1-tonne Space Cab Utilities

#### Warranty

• 3 years standard

#### Key Advantage

 Open floorplan provides numerous internal shelving, draw and wall layouts





# LTC 2100 TECH CANOPY Lift Off/Removeable Style

#### STANDARD SPECIFICATION:

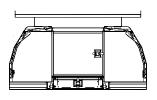
Type:	Canopy style Lift Off / Removable Service Body
Construction material:	Aluminium Body – TIG welded
Length:	2100mm
Width:	1750mm
Height:	850mm
Weight	275kg
Compartments:	One Large open section
Doors:	Sides – 1980mm One piece door. Rear – 656mm
	One piece door. Gas struts, with full length
	weatherproof top hinge
Seals:	Rubber seals around door compartments
Ladder Racks:	Galvanised steel, full width, 300kg rated
Colour:	Dulux Pearl White
Paint finish	Powder Coated
Handles/Locks	Ergo style – 3 point locking system on side doors
Frame Type	Steel Galvanized 100mm base frame
Floor Type:	Galvanized metal
Hinges	Stainless steel
Clamping system:	4 x Slide in clamps with locking system
Trundle Draw:	Lockable rear storage draw

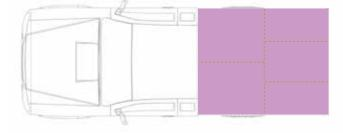
#### **OPTIONS:**

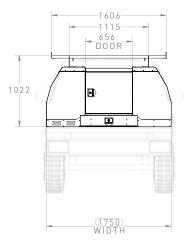
We offer a large range of options including shelving, draws, walls, electrical, central locking, security alarms, underbody storage/toolboxes.

Please refer to our website for full details or discuss with our sales staff

COMPARTMENT 1







Note: Vehicle for visual puposes only



#### **Contact Details:**

### Head Office

28-30 Quality Drive Dandenong South Victoria 3175 Freecall: 1300 131 574

- **P:** 03 8791 7575
- **F:** 03 9794 5681
- W: www.ridgebackbodies.com.au
- E: info@ridgebackbodies.com.au